


RESERVE® WOOD collection

COMPLETE CONFIGURATIONS



Reserve Limited Edition Base Door Designs



Widths are 6'0" to 18'0" in 1" increments. Design 6 is not available in widths between 10'1" -13'6".

Heights are 6'6" to 8'0" in 1" increments.

Door heights of 6'6" through 7'0" are 3 sections; 7'1" through 8'0" are 4 sections. Design 8 is available only in 4 sections regardless of height. Not all panel and window designs are available in all section width and height configurations. Contact your Clopay dealer for details.

Window Designs / Top Sections


Top sections are available in solid panels or with windows in Rectangular, Square and Arched Designs. Windows have an authentic appearance with true divided or simulated divided lite construction. Handcrafted coped overlays are standard with true divided window designs. Non-coped overlays are standard with simulated divided windows and are available as a design option on all designs. Simulated divided lite option is only offered on door widths of 8', 9', 10' 12', 16', 18' and is not offered on doors with Redwood overlays. For windows, 1/8" clear DSB glass is standard. Obscure, Insulated and other specialty glass options also available. Contact your dealer for details. Window and top section options are not available for Design 8.



SIMULATED DIVIDED LITE

	6' – 10' WIDE	10'1" – 13'6" WIDE	13'7" – 18' WIDE
TOP11			
TOP12			
TOP13			
Top14			
ARCH1			
ARCH2	See ARCH1	See ARCH1	
REC13			
REC14			
SQ23			
SQ24			
ARCH3			
ARCH4			
ARCH6	See ARCH3	See ARCH3	
ARCH8	See Arch4	See ARCH4	
ARCH13			
ARCH14			
ARCH16	See ARCH13	See ARCH13	
ARCH18	See ARCH14	See ARCH14	


NOTE: The seven foot high doors are illustrated below. Design may appear different dependent upon the height and number of sections of the door. Please contact your dealer for illustrations providing dimensions and line drawings for each design.



ARCH14

ARCH18


NOTE: The seven foot high doors are illustrated below. Design may appear different dependent upon the height and number of sections of the door. Please contact your dealer for illustrations providing dimensions and line drawings for each design.



ARCH14

ARCH18


NOTE: The seven foot high doors are illustrated below. Design may appear different dependent upon the height and number of sections of the door. Please contact your dealer for illustrations providing dimensions and line drawings for each design.



ARCH14

ARCH18


NOTE: The seven foot high doors are illustrated below. Design may appear different dependent upon the height and number of sections of the door. Please contact your dealer for illustrations providing dimensions and line drawings for each design.



ARCH14

ARCH18

NOTE: The seven foot high doors are illustrated below. Design may appear different dependent upon the height and number of sections of the door. Please contact your dealer for illustrations providing dimensions and line drawings for each design.



ARCH14

ARCH18


NOTE: Seven foot high doors are illustrated below. Design may appear different dependent upon the height and number of sections of the door. Please contact your dealer for illustrations providing dimensions and line drawings for each design.



ARCH14

ARCH18

NOTE: The seven foot high doors are illustrated below. Design may appear different dependent upon the height and number of sections of the door. Please contact your dealer for illustrations providing dimensions and line drawings for each design.



NOTE: The seven foot high doors are illustrated below. Design may appear different dependent upon the height and number of sections of the door. Please contact your dealer for illustrations providing dimensions and line drawings for each design.



Design 8 available in one style configuration

